## eMSigner Installation Process- eMudhra PKI Component

Start by clicking on "Downloads" or "Digital Signature"



digitally driven, socially connected.

## In Downloads – Clock on "Download eMSigner Setup"





- Technical Guidelines
- Supplier Registration
- DSC Installation Process
- A Installation Process Manual
- Now Download emSigner Setup for Windows, Linux, Mac
- Nownload Java for your desktop computer now! Free Java Download





# In Digital Signature - Click on "Download eMSigner Setup for OS"

roi departitient oseis - digital signatore information

Important: TSTS as Sub-CA under e-Mudhra Consumer Services Ltd eMudhra-CA is issuing Class 3 Digital Signature Certificates to Government Users only. For more details please contact TSTS Helpdesk at HACA Bhavan, Opp: Assembly Building, AC Guards, Hyderabad. Mobile: 9177769764 TSTS Helpdesk.

#### IMPORTANT Note:

- ❖ TSTS would issue only Class 3 Certificates to all new Department users , both signin and encryption.
- All Govt. users whose key/Certificates are for Renewal would be upgraded automatically only to Class 3 certificates.
- ITEC Department, Govt of Telangana intends to make Class 3 Certificates for both Department users and Bidders mandatory from a future date that will be announced shortly.

#### Digital Signature User Manual

Guidelines Issued by Controller of Certifying Authority (CCA)

#### User Manual Mandatory Verification Guidelines

- Application forms for Government Employees
- Procedure for Digital Certificate for Govt Employees
- Application forms for individual
- ❖ Procedure for Digital Certificate for Individual
- \* Template for Letter of Identity Proof by Organization

#### eMudhra Application Forms

· eMudhra Application Forms

#### eMudhra - emSigner Setup Downloads

- Installation Process Manual
- Download emSigner Setup for Windows
- Download emSigner Setup for Linux
- Download emSigner Setup for Mac

tseprocsupport@vupadhi.com



#### Click on "Run" to install

#### Open File - Security Warning



# The publisher could not be verified. Are you sure you want to run this software?



Name: C:\Users\Anil\Downloads\emSigner.msi

Publisher: Unknown Publisher

Type: Windows Installer Package

From: C:\Users\Anil\Downloads\emSigner.msi

Run

Cancel





This file does not have a valid digital signature that verifies its publisher. You should only run software from publishers you trust. How can I decide what software to run?

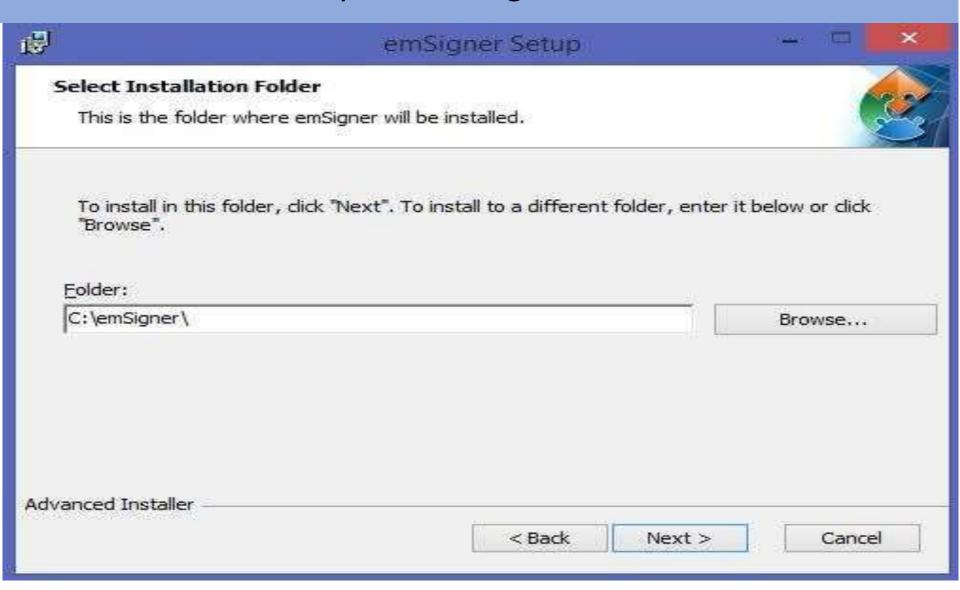


## Click on "Next"



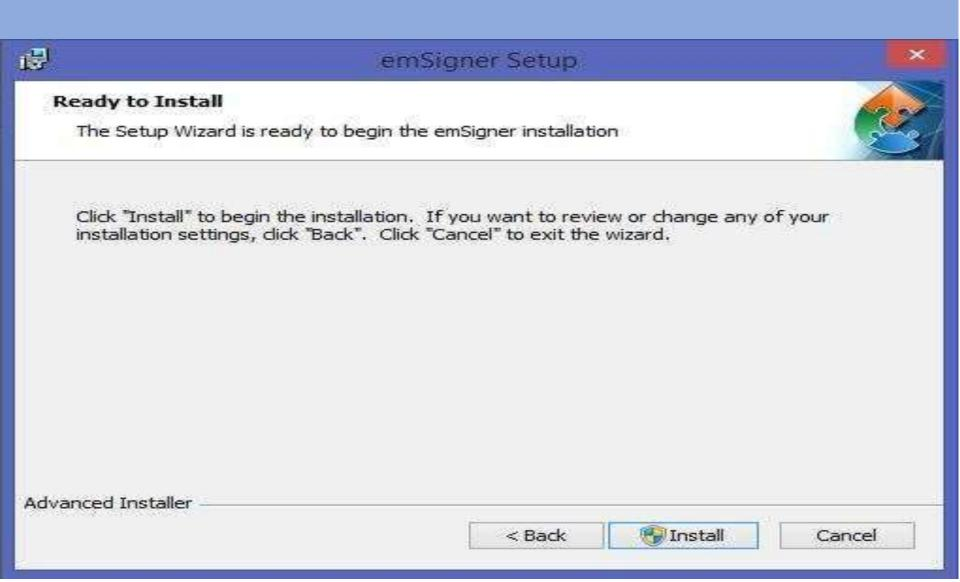


# Default Folder path: eMSigner - Click on "Next"





### Click on "Install"





# Click on "Finish" to exit the Setup wizard





# Click on "Allow access" in popup window



#### Windows Security Alert





## Windows Firewall has blocked some features of this app

Windows Firewall has blocked some features of Java(TM) Platform SE binary on all public and private networks.



Name: Java(TM) Platform SE binary

Publisher: Oracle Corporation

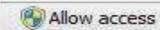
Path: C:\emsigner\emsigner\jre\bin\javaw.exe

Allow Java(TM) Platform SE binary to communicate on these networks:

Private networks, such as my home or work network

✓ Public networks, such as those in airports and coffee shops (not recommended because these networks often have little or no security)

What are the risks of allowing an app through a firewall?



Cancel

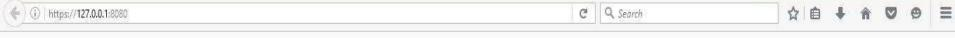


# Close window, Refresh and open Home page and Login again. If below error appears - Follow below steps





# Enter <a href="https://127.0.0.1:8080/">https://127.0.0.1:8080/</a> in another window, click on "Advanced" and then on "Add Exception"





### Your connection is not secure

The owner of **127.0.0.1** has configured their website improperly. To protect your information from being stolen, Firefox has not connected to this website.

Learn more...





# Click on "Confirm Security Exception" in Add Security Exception window.





# Close the browser and refresh. Open webpage and login



